

20 **B**²²

Ready for Adventure

When you're ready to go, the 2022 Bay Star is ready too. No matter where you're going or what you want to see, our most popular gas coach makes it easy to enjoy the ride—as well as the destination. Every 2022 Bay Star is built on a next-generation Ford® F-Series Class A Motorhome Chassis, and is powered by a 7.3-liter V8 engine with 350 horsepower and 468 lb./ft. of torque. Ready to go?





From Long Trips to Long Weekends

The 2022 Bay Star combines amenities and innovations seamlessly into an accessible gas coach. Whether you're on a family vacation or a solo getaway–or anywhere in between– the Bay Star offers plenty of flexibility and customization to make sure you're comfortable as you cruise to wherever you're going. And in addition to the chassis, the going is even easier with standard Electronic Stability Control and heavy duty sway bars for an even ride. And with 11 floor plans, including one new for 2022, it's easy to find the one that fits your lifestyle. N

Escape to Anywhere

Whether you're inside the coach or out, you'll enjoy the escapism the Bay Star offers. Inside the spacious cabin, you can sink into the Williamsburg Comfort Lounge sofa and enjoy the Samsung® LED TV–and add a Bose® soundbar and your choice of Wi-Fi solution to stream to your heart's content. Six-panel pass-through doors and optional luxury vinyl tile flooring are also accentuated by LED lighting. And you can customize with options like recliners, a tri-fold sleeper sofa, and two ottomans.



Floor plan 3609 with Gable décor and Calypso Glazed Maple cabinetry



Your Trip Starts Here

In the cockpit of the Bay Star, you'll find several amenities to make your drive as enjoyable as your stay. A six-way power captain's chair keeps you comfortable during travel, and an optional folding cockpit table is available. An optional Xite dash radio offers a 6.5" monitor and includes a Nav-N-Go navigation system, which takes the coach's dimensions into account to provide you with the best traveling route. Throughout the remainder of the living space, you can get cozy with an optional fireplace, or stay cool with the Penguin[™] heat pump air conditioner. Certain floor plans also offer drop-down bunk beds over the captain's seats.

N



Gather Round

The kitchen of the Bay Star is designed to make cooking simple, so you can focus on enjoying your escape. A wood-panel refrigerator comes standard, though you can upgrade to a larger Norcold® refrigerator with an icemaker. A Whirlpool® microwave also comes standard, and an optional Suburban Elite Series three-burner cooktop features LED lighting on the knobs. Handmade cabinets include concealed hinges and soft-close drawers. Plus, a Villa Comfort Fit booth dinette comes standard, and even converts into an extra bed. And for 2022, the kitchen windows are even larger to let in more light.





Sleep In

Get everything you want in a bedroom in the Bay Star. A queen- or king-sized pillow top mattress is ready to greet you, depending on the floor plan. Get plenty of storage space with a large dresser with drawers and a lit wardrobe, so you can pack anything you want to bring along on your escape. An additional Samsung[®] LED TV is also there for a little late-night entertainment.





Built-In Escape

The standard master bath on all Bay Star floor plans offers you the getaway you need. An ABS shower with new sliding glass door, solid surface sink top, vinyl flooring, and medicine cabinet– plus additional storage–are all included. A shower skylight lets in natural light. Many floor plans feature linen closets for towels, sheets, and more. Floor plan 3609 also offers a mid-ship half-bath with a corner vanity and more. Select floor plans offer an optional two piece stacked washer/dryer.






Outdoors for Everyone

Bay Star floor plan 3811 is designed for accessibility. You'll still find all of the amenities you expect from a Newmar coach, but with wheelchair-friendly designs. A BraunAbility® electric lift on the large door is standard, along with a large 48" x 36" rollin shower, larger wardrobe, and floor-to-ceiling mirrored doors. All light switches, drawers, and the countertops have been lowered for easier access from a wheelchair, and the convection microwave has been relocated below the cooktop. You'll find more spacious areas throughout the coach as well,

including extra-wide aisleways.





Get Outside

The 2022 Bay Star is made to make vacations easy and more fun, whether you're hitting campgrounds or going off the grid. Lit basement storage means you can bring along all of your favorite camp toys and necessities to better enjoy the lakes, trails, and trees. A 5.5 kW Cummins Onan[®] generator gives you plenty of power for amenities like the patio awning with LED lights. An outdoor entertainment center means you can enjoy a great game in the great outdoors too.

Bay Star

 \sim

EXTERIORS



GABLE EXTERIOR Awning Color: Charcoal Tweed



GABLE INTERIOR a. Furniture/Fabric b. Flooring c. Counter Top



RYDER EXTERIOR Awning Color: Linen Tweed



URBAN EXTERIOR Awning Color: Charcoal Tweed

INTERIOR DÉCOR







RYDER INTERIOR a. Furniture/Fabric b. Flooring c. Counter Top



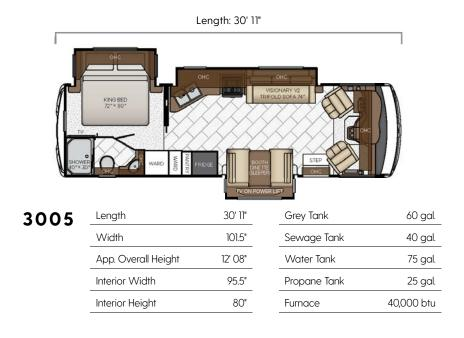








URBAN INTERIOR a. Furniture/Fabric b. Flooring c. Counter Top



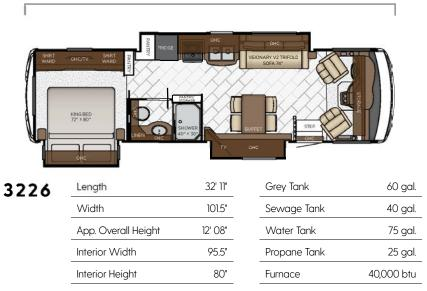




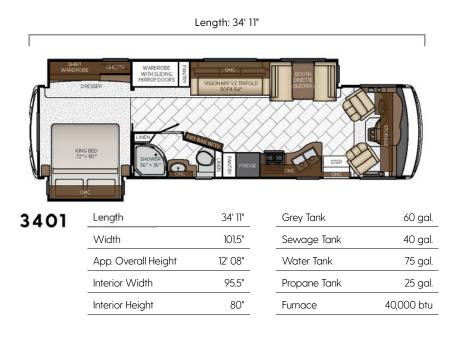
3124	Length	31' 11"	Grey Tank	60 gal.
	Width	101.5"	Sewage Tank	40 gal.
	App. Overall Height	12' 08"	Water Tank	75 gal.
	Interior Width	95.5"	Propane Tank	25 gal.
	Interior Height	80"	Furnace	40,000 btu







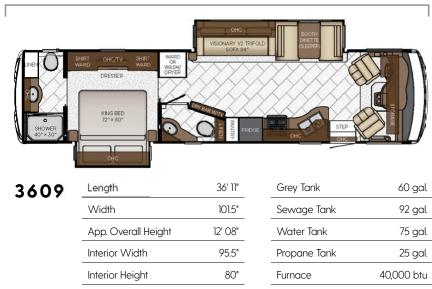
BAY STAR FLOOR PLANS





Length: 34' 11"

Length: 36' 11"



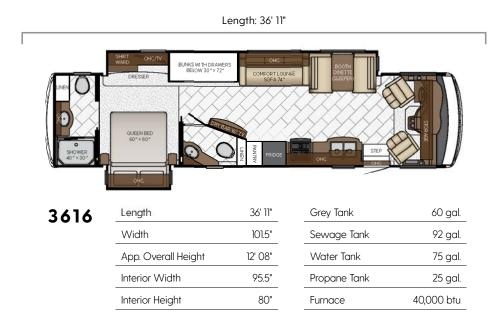
Length: 34' 11"



3416	Length	34' 11"	Grey Tank	60 gal.
	Width	101.5"	Sewage Tank	40 gal.
	App. Overall Height	12' 08"	Water Tank	75 gal.
	Interior Width	95.5"	Propane Tank	25 gal.
	Interior Height	80"	Furnace	40,000 btu



BAY STAR FLOOR PLANS







3626	Length	36' 11"	Grey Tank	60 gal.
	Width	101.5"	Sewage Tank	40 gal.
	App. Overall Height	12' 08"	Water Tank	75 gal.
	Interior Width	95.5"	Propane Tank	25 gal.
	Interior Height	80"	Furnace	40,000 btu



3811	Length	38' 11"	Grey Tank	60 gal.
	Width	101.5"	Sewage Tank	40 gal.
	App. Overall Height	12' 08"	Water Tank	75 gal.
	Interior Width	95.5"	Propane Tank	25 gal.
	Interior Height	80"	Furnace	40,000 btu



QUALITY YOU CAN FEEL

Like a fine home, the 2022 Bay Star is framed 16 inches on center, and is covered by a BriteTEK[™] roof with walkable decking and an integrated gutter rail.

FLOOR PLAN	ENGINE HP	AXLE RATIO	FUEL CAP.	WHEEL BASE	FRONT GAWR	REAR GAWR	TAG GAWR	GVWR	GCWR	APP. UVW	APP. NCC
3005	350	5.86	80 gal.	200	8000 lb.	15000 lb.	n/a	22000 lb.	26000 lb.	18881 lb.	3119 lb.
3014	350	5.86	80 gal.	200	8000 lb.	15000 lb.	n/a	22000 lb.	26000 lb.	18550 lb.	3450 lb.
3124	350	5.86	80 gal.	200	8000 lb.	15000 lb.	n/a	22000 lb.	26000 lb.	18805 lb.	3195 lb.
3226	350	5.86	80 gal.	208	8000 lb.	15000 lb.	n/a	22000 lb.	26000 lb.	19030 lb.	2970 lb.
3401	350	6.14	80 gal.	234	9000 lb.	15500 lb.	n/a	24000 lb.	30000 lb.	20275 lb.	3725 lb.
3408	350	6.14	80 gal.	234	9000 lb.	15500 lb.	n/a	24000 lb.	30000 lb.	20965 lb.	3035 lb.
3416	350	6.14	80 gal.	234	9000 lb.	15500 lb.	n/a	24000 lb.	30000 lb.	20744 lb.	3256 lb.
3609	350	6.14	80 gal.	242	9000 lb.	17500 lb.	n/a	26000 lb.	30000 lb.	20525 lb.	5475 lb.
3616	350	6.14	80 gal.	242	9000 lb.	17500 lb.	n/a	26000 lb.	30000 lb.	21655 lb.	4345 lb.
3626	350	6.14	80 gal.	252	9000 lb.	17500 lb.	n/a	26000 lb.	30000 lb.	21765 lb.	4235 lb.
3811	350	6.14	80 gal.	252	9000 lb.	17500 lb.	n/a	26000 lb.	30000 lb.	23002 lb.	2998 lb.

The content in our literature depicts and describes products that are subject to change. For the most recent images and information, please visit NewmarCorp.com.

Lengths, heights, widths, and dry weights are approximate. Weight will vary based on optional equipment added to the above base weight.

GAWR: Gross Axle Weight Rating is the maximum permissible weight for an axle.

GVWR: Gross Vehicle Weight Rating is the maximum permissible weight for a fully loaded motor coach.

GCWR: Gross Combination Weight Rating is the value specified by the manufacturer of the vehicle as the maximum allowable loaded weight of this motor coach and any towed trailer or towed vehicle.

UVW: Unloaded Vehicle Weight is the weight of this motor coach as built at the factory with full fuel, engine oil, and coolants. Does not include cargo, fresh water, propane gas, or dealer-installed accessories.

NCC: Net Carrying Capacity is the maximum weight of all occupants, including the driver, personal belongings, food, fresh water, waste water, propane gas, tools, tongue weight of towed vehicle, dealer-installed accessories, etc., that can be carried by the motor coach.

Specifications supplied by the chassis manufacturer.

Bay Star R-Values: Roof R-Value = 21 Sidewall R-Value = 11 Floor R-Value = 11

FEATURES AND OPTIONS



EXTERIOR FEATURES

Full-Paint Masterpiece $Finish^{\sim}$ with Clearcoat Finish
Diamond Shield Protection on Front Cap
Automatic Step for Entrance Door
Convex Exterior Mirrors with Defrost and Remote Control
Rear Hitch for Towing Car
Assist Handle at Entrance Door
Undercoating
Mud Flaps
Smart Level Hydraulic Leveling Jacks with Bluetooth Compatible Touch Pad
OPTIONS
Rear Ladder
Flag Pole Bracket

CONSTRUCTION FEATURES

BriteTEK [™] Roof with Walkable Deck
Gelcoated Fiberglass Exterior Sidewalls, Front and Rear Caps
Aluminum-Frame Sidewalls and Roof Construction, on 16" Center
5/8" Foam Insulation Laminated in Sidewalls and Ceiling
Automatic Mechanical Lock Arms on Slideout Rooms-Scissor Style
Polar Pak R19 Batten Insulation in Roof
OPTIONS
Egress Door with Ladder System*
Power Entrance Step Well Cover on 3811
Power Opening Entrance Door for Wheelchair Lift on 3811



WINDOWS, AWNINGS, & VENTS

One Piece Tinted Windshield	
Frameless Double Pane Tinted Safety-Glass Windows	
Power Vent in Kitchen and Bathroom	
Skylight Above Shower	
Carefree Travel'R Side Awning	
Rear Window in Bedroom*	
Slideout Covers	
OPTIONS	
Screen Door Over Wheel Chair Lift Area on 3811	
Bunk Windows	

CHASSIS FEATURES

Ford® F-53 Chassis with 7.3Ltr V-8 Engine, 22,000 lb. on 30'-33' Floor Plans
Ford® F-53 Chassis with 7.3Ltr V-8 Engine, 24,000 lb. on 34' Floor Plans
Ford® F-53 Chassis with 7.3Ltr V-8 Engine, 26,000 lb. on 36'-38' Floor Plans
Aluminum Wheels
Cruise Control
Tilt Steering Wheel
Anti-Lock Braking System
Electronic Stability Control

AIR CONDITIONING & HEATING

Two 13.5M Penguin[™] Heat Pump A/C, 5.5 Onan Generator, 50 Amp Service and Energy Management System

Dash Heater and Air Conditioner

Propane Gas Furnace with Ducted Heat

OPTIONS

Auxiliary Heater in Rear of Coach

ELECTRICAL FEATURES

5.5 kW Onan® Generator with Remote Switch and Automatic Changeover	
10 Watt Solar Panel to Charge Chassis Battery	
Two 12 Volt House Batteries	
Battery Disconnect Switch for House Battery	
12 Volt Auxiliary Receptacle on Dashboard	
45 Amp Converter	
Daytime Running Lights	
Emergency Engine Start Switch	
LED Ceiling Lighting	
LED Awning Strip Lighting	
Manually Operated Hold-To-Run Slideout Switch	
Cable TV Connection	
USB Outlet at Dash for Driver Use	
USB Charger at Passenger Seat Area	
Drain Lift Pump with 1200 Inverter*	
Lights in Exterior Storage Compartments	
Lights in Wardrobe	
Wireless Phone Charger for Driver	
OPTIONS	
1200 Watt Inverter Ran to TV's*	
1200 Watt Pure Sine Inverter for Bedbase, Nightstand and Overhead Cabinet Recep	ots
Power Rewind Reel with 33' Cord*	
Solar Prep with Six Gauge Wire Ran from Roof to First Storage Compartment	

PLUMBING & BATH FEATURES

PLUMBING

Demand Water System	
Sewage Holding-Tank Rinse	
Water Heater Bypass System	
Dometic® 310 China Bowl Stool	
ABS Shower Surround with Shower Door	
Systems Monitor Panel	
Exterior Shower Located on Off Door Side	

(-1

INTERIOR FEATURES

Padded Vinyl Ceiling Panels	
Decorative Wall Art	
Mini Blinds in Kitchen and Bathroom Windows	
Vinyl Floor in Kitchen, Living Area and Bathroom	
Carpeting on all Slideout floors	
Interior Assist Handle at Main Entrance Door	
Non-Quilted Fitted Bedspread and Accent Pillow	
Inlayed Six Panel Design Interior Passenger Doors	
Auto Motion Manual Double Roller Shades on Windows Behind Driver/Passenger Area	
Auto Motion Power Shade at Windshield and Manual Shades at Driver and Passenger Side Windows	
Dash Panel Color Coordinated ABS	
Integrated Window Blind System on Entry Door	
Shoe Storage Located in Entrance Door Step Compartment	
OPTIONS	
Vinyl Tile Floor in Place of Vinyl Floor (Minus Bedroom)*	
Vinyl Tile Floor in Place of Vinyl Floor (Includes Bedroom)*	





Lowered (Fixed) Bed Base with Freestyle Glideaway Adj. Bed Mechanism with Air Mattress	Dash Radio AM/FM/CD Player with Harman/JBL 180 Watt Sound System				
and Window	High Definition Component Wiring				
Two Ottomans*	Rearview Colored Monitor System with Audio				
Power Adj. Height Bed Base with Free Style Glideaway Bed Mechanism with Air Mattress and Window on 3811	Side-View Cameras Displayed onto Rear View Monitor Screen				
Two Recliners with Reading Lights	Winegard Digital Crank Up TV Antenna				
Theater Seating 74" (Manual) with Reading Lights	TV Jack and 110 Volt Recept in Door Side Exterior Storage Compartment				
Theater Seating 84" (Manual) with Reading Lights	Satellite Dish Prep on Roof				
	10 Bc Fire Extinguisher, Smoke Detector, Propane and Carbon Monoxide Detector				
APPLIANCES & ACCESSORIES	OPTIONS				
	Sirius® Radio Capability with Antenna (Does Not Include Monthly Subscription)				
30° Over the Range Stainless Steel Microwave	WiFi Ranger Denali/Spruce LTE				
Convention Microwave Below Cooktop on BSCA 3811	WiFi Ranger Tenton/Poplar Combo				
Recessed 3 Burner Range with Oven and Solid Surface Cover	 43" Samsung[®] TV on Televator with Fireplace in Place of Front Overhead TV on 3811 Only Bose[®] Soundbar Sound System 				
Norcold® 10 Cf. Refrigerator					
Raised Panel Refer Door Insert					
6 gal. Gas/Electric Water Heater with Electric Ignition	Exterior Entertainment Center in Sidewall-Samsung 32* TV Only Exterior Entertainment Center in Storage Compartment with Samsung 32* LED TV and AM/FM Radio				
OPTIONS					
Norcold® 12 Cf. 4-Door Refrigerator with Icemaker (Removes Pantry)	Samsung® 32" LED TV in Front Overhead*				
Icemaker Added to Standard Norcold® Refrigerator	Winegard Automatic Dome Satellite Dish-Std/HD, DIRECTV Std. and Bell Canada				
Icemaker Added to Standard Norcold® Refrigerator with Heated Water Line	Winegard Automatic Open Face Satellite Dish-HD and Bell HD TV				
110 Volt Heat Pads for Holding Tanks	Winegard Automatic Open Face SWM Satellite Dish-DIRECTV Std/HD				
30° Convection Stainless Steel Microwave with Recessed 3-Burner Cooktop	Winegard In-Motion Dome Satellite Dish-Std/HD, DIRECTV Std. and Bell Canada				
30° Convection Stainless Steel Microwave in Kitchen Overhead with a Drawer Below Cooktop on 3811 Only	Winegard Rayzar Automatic Digital TV Antenna				
Fireplace in Living Area	Xite Dash Radio, 6.5" Monitor with Nav-N-Go Navigation System.				

*Check with dealership on floor plan availability.

The content in our literature depicts and describes products that are subject to change. For the most recent images and information, please visit NewmarCorp.com.

Calypso Glazed Maple Mitered Flat Designer Cabinet Doors-Matte Finish	
Concealed Hinges on Cabinet Doors	
Drawers Underneath Booth Dinette Seats	
Drawers with Full Extension Ball Bearing Guides	
Polished Solid Surface Countertop in Kitchen with Undermounted Stainless S and Covers	teel Sink
Solid Surface Countertops in Bathroom and Bedroom	
Ultralux Sofa and Front Seats	
Passenger Seat Work Station	
Lifts on Bed Top	
Smooth-Top Mattress	
Mesh Cell Phone Holder at Each Bunk Bed*	
Soft-Close Cabinet Drawers	
6-Way Power for Driver Seat	
Pull-Out Pantry Shelves*	
Williamsburg Sleeper Booth Dinette	
Plush Pillow Top Mattress*	
Molded Silverware Divider Tray	
OPTIONS	
Harbour Glazed Maple Mitered Flat Designer Cabinets-Matte Finish	
Arctic "B" Glazed Maple Mitered Flat Designer Cabinets-Matte Finish	
Drop Down Bunk Bed Over Driver/Passenger Seats with Electric Release Lat Bunk Ladder	ches and
Folding Cockpit Table	
Buffet Dinette	
Combination Desk with Buffet Dinette Table, Two Fixed/Two Folding Chairs	
King Bed*	
Euro Booth Dinette with One Table Leaf	
Drop Down Bunk Bed Over Driver/Passenger Seats with Electric Release Lat Front Overhead and Bunk Ladder	ches, 32" TV in
Buffet Dinette with Free Standing Table	
Combination Desk/Dinette with Free Standing Hidden Leaf Table, Two Fixed	and Two

Combination Desk/Dinette with Free Standing Hidden Leaf Table, Two Fixed and Two Folding Chairs

and Window	
Two Ottomans*	
Power Adj. Heigł and Window on	nt Bed Base with Free Style Glideaway Bed Mechanism with Air Mattress 3811
Two Recliners w	ith Reading Lights
Theater Seating	74" (Manual) with Reading Lights
Theater Seating	84° (Manual) with Reading Lights
APPLIANC	CES & ACCESSORIES
30" Over the Rar	nge Stainless Steel Microwave
Convention Micr	owave Below Cooktop on BSCA 3811
Recessed 3 Burn	er Range with Oven and Solid Surface Cover
Norcold® 10 Cf. R	lefrigerator
Raised Panel Ref	er Door Insert
6 gal. Gas/Electr	ic Water Heater with Electric Ignition
OPTIONS	
Norcold® 12 Cf. 4	-Door Refrigerator with Icemaker (Removes Pantry)
Icemaker Addec	t to Standard Norcold® Refrigerator
Icemaker Addec	t to Standard Norcold® Refrigerator with Heated Water Line
110 Volt Heat Pac	ds for Holding Tanks
30" Convection S	Stainless Steel Microwave with Recessed 3-Burner Cooktop
30" Convection S Cooktop on 3811	Stainless Steel Microwave in Kitchen Overhead with a Drawer Below Only
Fireplace in Livin	g Area
Prep for Two Pie	ce Washer/Dryer
Splendide® Two	Piece Stacked Washer/Dryer
Truma Comfort I	Plus Continuous Hot Water Heater
Whirlpool® 11Cf. F and Icemaker	Refer with Dedicated 1200W Pure Sine Inverter, 2 Extra Batteries
Whirlpool® 11Cf. F	Refer with Dedicated 1200W Pure Sine Inverter and 2 Extra Batteries

AUDIO, VIDEO & ACCESSORIES

Samsung® LED TV in Living and Bedroom Areas (TV Sizes Vary Per Floor Plan)

Bluetooth Microphone for Dash Radio

The Newmar Customer Experience

The Newmar difference goes beyond our industry-leading motor coaches to provide you with an unrivaled ownership experience.



QUALITY FROM THE START

Every Newmar is crafted one at a time by folks who have spent an average of eight years building them. And each coach we assemble must undergo more than 1,000 tests and checks before ever leaving our factory.



FRIENDS FOR LIFE

Meet fellow owners through the Newmar Kountry Klub, a top social club for RV travelers that hosts rallies and other special events throughout the U.S. and Canada.



CAREFULLY SELECTED DEALERS

We view our dealership network in terms of quality, not quantity. Each of our dealers acts as a partner in our shared mission to exceed your highest of expectations, for an ownership experience that's second to none from day one.



SEAMLESS SERVICE

When you join the Newmar family, we pair you with a dedicated service specialist with expert knowledge of your exact coach. Available 24/7, our service specialists guarantee dealer warranty authorizations within four business hours and ship all in-stock parts the same day, free of charge.

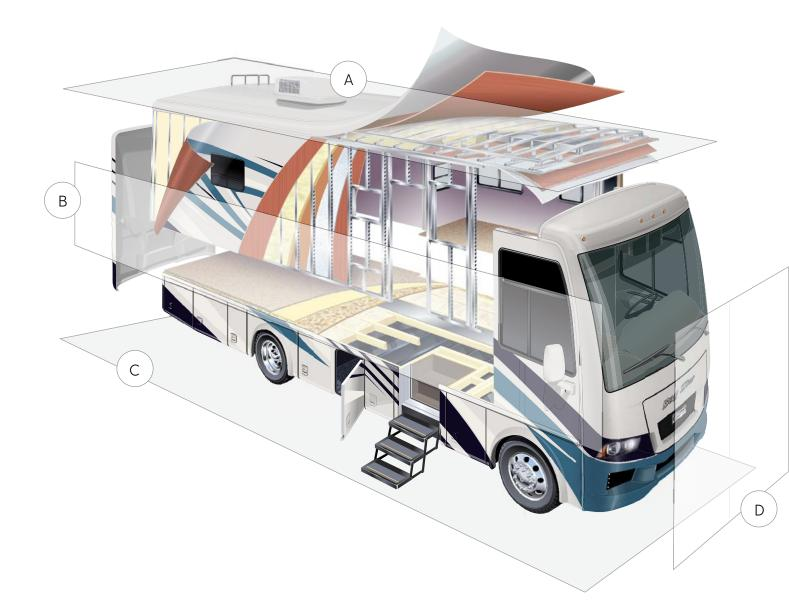
EVERYTHING IN ONE PLACE

As a Newmar owner, you'll find resources specific to your coach through Newgle, an easy-to-use knowledge base that houses everything from user guides to technical support documents.

/		1			
/			2	2	2
1	F				
N	Ŀ				
1					

ROCK-SOLID PROTECTION

All models include a one-year/unlimited mileage limited warranty and a five-year, non-transferable structural warranty that covers your coach's superstructure in the event it fails to perform. Ask your Newmar dealer for more details.



A. ROOF

BriteTEK[™] Roof with Walkable Decking Batten Insulation A/C Ducting 16" on Center Aluminum Rafter Framing Kraft Paper Vapor Barrier 5/8" Bead Foam 3/16" Panel Padded Vinyl Overlay

B. SIDEWALL

Interior Wall Panel 5/8" Bead Foam Kraft Paper Vapor Barrier Batten Insulation Composite One-Piece Gelcoat Exterior Wall Aluminum Framing

Frameless, Double-Pane, Tinted Safety Glass Windows Side-Hinged Baggage Doors

C. FLOOR

Carpet/Tile

Carpet Padding

5/8" Floor Decking

Batten Insulation

16" on Center Wood Framing

Polyethylene Moisture Barrier

D. EXTERIOR

(2) 13.5M Penguin[™] Central AirConditioners with Heat Pump

One-Piece Bonded Windshield

Our Partners

Newmar Quality Begins with the Company We Keep

You deserve class-leading performance from names you can trust. That's why we only work with suppliers dedicated to providing our customers with unrivaled guality, comfort, and support.

BASF = BA

We create chemistry

The Coatings division of BASF is a global expert in the development and production of innovative and sustainable OEM and refinish coatings that deliver solutions beyond your imagination.



INDUSTRIAL FINISHES

Industrial Finishes has supported RV manufacturers for over four decades. The Industrial Finishes paint process delivers uncompromising quality, providing your coach with a true "Masterpiece" finish.



Driven By You

FREIGHTLINER CUSTOM CHASSIS

Freightliner Custom Chassis Corp. (FCCC) is renowned for delivering the industry's best ownership experience through exceptional 24/7 factory-direct support, exceptional ride and handling, and developing high-performance innovations such as DRIVETECH. It's the only RV driving system that prioritizes safety and automotive luxury by putting every command at your fingertips.

RIVERPARK RIVERPARK

At RiverPark, we proudly represent the leading brands in consumer electronics-brands you know and trust to provide exceptional guality and innovative technology. Newmar features Samsung's incredible 4K TVs, Xite Infotainment systems featuring Rand McNally Navigation, Bose soundbars, and JBL and Infinity premium audio. Step into a 2022 Newmar and experience dazzling audio and video performance throughout the coach.



SPARTAN MOTORS

Spartan Motors is an American company with over 30 years of experience designing and manufacturing the premier motorhome chassis, which provides superior performance, exceptional safety ratings, and industry-leading technology.



When You Know the Difference.

Newmar Corporation | 355 N Delaware St | PO Box 30 | Nappanee, IN 46550-0030 | 574-773-7791 | Fax 574-773-2895 NewmarCorp.com