CLASS-A ALLEGRO BUS









# PERFECTLY PREPARED FOR TAKE-OFF.

Move ahead in more ways than one. In the new 2022 Allegro Bus. One of our most advanced coaches ever. Comfort and elegance blend seamlessly with breakthrough technology, taking all your travels to the next level. Its PowerGlide Chassis ensures a smooth ride, while the standard OnGuard ACTIVE package, with Advanced Emergency Braking System and Adaptive Cruise Control make every mile safer. Then, once you've arrived, it's time to enjoy the rich complement of upscale amenities. The new MY22 MIRA app puts control of most of your coach's systems in the palm of your hand, right on your smart phone. Abundant living space, four HDTVsincluding one outside- with a sound bar in the living area and outside, an integrated Spyder Multiplex System, and handcrafted cabinetry are all standard. The kitchen, replete with high-end appliances, expansive counter and storage space makes meal prep easy. Outstanding towing capacity and generous cargo space for your gear round out this exceptionally capable and comfortable coach. The new 2022 Bus.

Top to bottom: Bathroom with Tri-view Vanity Mirror; Bedroom with Power Smart King Bed; Living Area. All interior shown are 45 FP with Shadow cabinets, Chanel II décor.





# Premium Paint System

Our eight-step full-body paint system features premium grade paints sealed with four layers of superclear coat with ultraviolet protection. An additional layer of high-performance film protects the front of the coach and select areas.

# **GENERATION 10**



G10 CINDERWOOD



G10 FIRE OPAL



G10 FROSTED GRANITE



G10 SUNLIT SAND



G10 WATERFALL



G10 WHITE MAHOGANY

Our Generation 10 and Generation 11 premium paint schemes now give you 12 different ways to make your 2022 Allegro Bus your very own. To learn more, visit tiffinmotorhomes.com.

# **GENERATION 11**



G11 CINDERWOOD



G11 FIRE OPAL



G11 FROSTED GRANITE



G11 SUNLIT SAND



G11 WATERFALL



G11 WHITE MAHOGANY

### **Interior Décor**

Make your experience on the road all your own. Express yourself by choosing the interior appointments such as cabinet finishes, flooring, and décor ensembles for every part of your motorhome. In the 2022 Allegro Bus, you'll be able to travel in style no matter where you go.

## ULTRALEATHER



SILKWORM



GREY OWL



CABINETS



SHADOW



GLAZED CHERRY WOOD



FLOORING

VICINITY WHITE (S) MATTE FINISH TILE



GLAZED CANYON CHERRY



# LATTE III



WINDOW TREATMENT



BACKSPLASH



COUNTERTOP



LIVING ROOM



MASTER SUITE

Because of progressive improvements and specifications, standard and optional equipment are subject to change without notice or obligation. For a complete and upto-date list of available options and specifications, visit tiffinmotorhomes.com.

<sup>1</sup> Tuscany Sea Salt Floor Tile comes Standard with Art Deco <sup>2</sup> Requires Luster Sheen TUSCANY SEA SALT (O)1 GLOSSY FINISH TILE


PURE LINEN 2



MASTER SUITE



COUNTERTOP



BACKSPLASH





ART DECO II

WINDOW TREATMENT





WINDOW TREATMENT

BACKSPLASH

COUNTERTOP

LIVING ROOM

MASTER SUITE











WINDOW TREATMENT



MASTER SUITE

LIVING ROOM



BACKSPLASH

TEMPEST III



MORE



The design of every Allegro Bus floor plan must meet four essential criteria: Maximum space, Optimal organization, Relaxation plus, and Elegant atmosphere. Tiffin's MORE Plans offer your family the most comfortable layout for life on the road.



SHELVES

COUNTE SPAC

If optional furniture combinations are selected, window locations may vary from diagram shown.

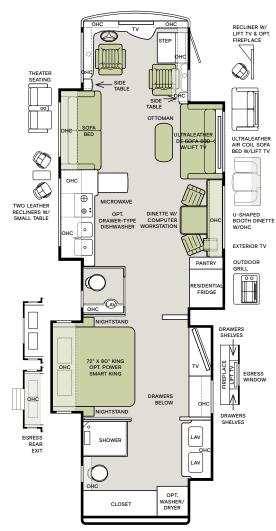
All options may not be available in every model. Because of progressive improvements and specifications, standard and optional equipment are subject to change without notice or obligation.

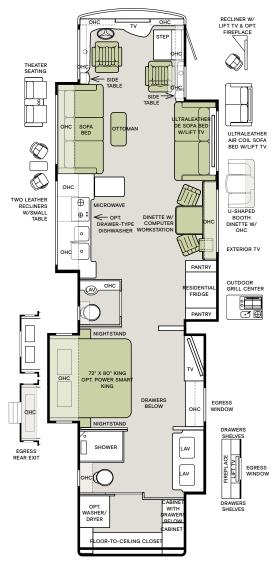
For a complete and up-to-date list of available options and specifications, visit tiffinmotorhomes.com.

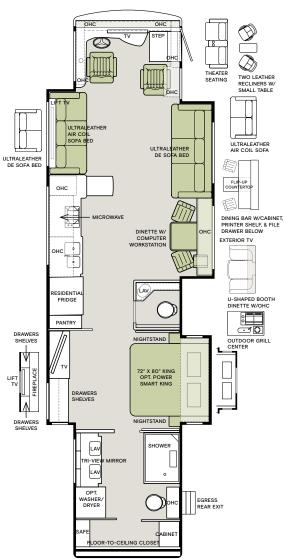




45 FP







#### **Specifications**

#### CHASSIS

<ul> <li>Adaptive Cruise Control</li> <li>Collision Mitigation with Forward Warning and Active Braking</li> <li>Electronic Stability Control / Auto-traction Control</li> </ul>	<ul> <li>Side-mounted Cooling Package</li> <li>ABS Brakes and Two-stage</li> </ul>					<ul> <li>Four Aluminum Wheels (Six on Tag Axle Units)</li> <li>Four Air Bags (Six on Tag Axle Units)</li> <li>Combination Valid Air Leveling System with HWH Hydraulic Leveling Jacks</li> </ul>			
POWERGLIDE XSP® CHASSIS	35 CP	37 AP	40 AP	40 IP	45 OPP	45 FP	45 OPP	45 FP	
Engine	Cummins	L9	O P Cummins	<b>тіо</b> N X15					
Horsepower	450 HP (	2,100 RP		605 HP @ 1,800 RPM					
Peak Torque	1,250 lb (	) 1,400 RPI	M				1,950 lb @ 1,150 RPM		
Allison 3000 MH 6-speed Auto. Trans. with Lock-up (Torque Converter)	S	S	S	S	S	S	-	-	
Allison 4000 MH 6-speed Auto. Trans. with Lock-up (Torque Converter)	-	-	-	-	-	-	s	S	
GVWR (Ib)	41,000	41,000	41,000	41,000	51,000	51,000	51,000	51,000	
GAWR-Front (Ib)	17,000	17,000	17,000	17,000	17,000	17,000	17,000	17,000	
GAWR-Rear (Ib)	24,000	24,000	24,000	24,000	23,000	23,000	23,000	23,000	
GAWR Tag Axle (lb)	-	-	_	-	13,300	13,300	13,000	13,000	
GCWR (lb)	51,000	51,000	51,000	51,000	66,000	66,000	71,000	71,000	
Wheel Base	232"	250"	276"	276"	323"	323"	316"	316"	
Tire Size	315/80 R 22.5	315/80 R 22.5	315/80 R 22.5	315/80 R 22.5	315/80 R 22.5	315/80 R 22.5	315/80 R 22.5	315/80 R 22.5	
Fuel Tank (gal.) – Dual Fuel Fill	150	150	150	150	150	150	150	150	
DEF Tank <sup>1</sup> (gal.)	10	10	10	10	10	10	15	15	
Alternator Amps	210	210	210	210	210	210	280	280	
Hitch Rating (Ib) <sup>2</sup>	10,000	10,000	10,000	10,000	15,000	15,000	20,000	20,000	

<sup>1</sup> Diesel Exhaust Fluid (DEF) is the active component used in Selective Catalytic Reduction (SCR) engines to reduce nitrogen oxide emissions by 90% to meet EPA standards.

<sup>2</sup> Maximum Trailer Weight is dependent on the loading and towing variables which include the GVWR, GAWR, and GCWR, as well as adequate trailer brakes.

WEIGHTS AND MEASURES	35 CP	37 AP	40 AP	40 IP	45 OPP	45 FP	45 OPP	45 FP
				· · · · ·		<u> </u>	X15 605 H	IP OPTION
Overall Length (approximately) <sup>3</sup>	37' 5"	38' 11"	41'	41'	45'	45'	45'	45'
Overall Height (maximum)	13' 3"	13' 3"	13' 3"	13' 3"	13' 3"	13' 3"	13' 3"	13' 3"
Interior Height	83"	83"	83"	83"	83"	83"	83"	83"
Overall Width <sup>3</sup>	101"	101"	101"	101"	101"	101"	101"	101"
Interior Width	96"	96"	96"	96"	96"	96"	96"	96"
Fresh Water (gal.)	100	100	100	100	100	100	100	100
Black Water (gal.)	55	55	55	55	55	55	55	55
Grey Water (gal.)	100	100	100	100	100	100	100	100
Basement Storage (cubic ft-app.)	180	180	229	229	257	257	237	237
Minimum Garage Height	14'	14'	14'	14'	14'	14'	14'	14'

<sup>3</sup> The approximated coach width and length does not include side view mirrors.

#### PLUMBING AND ELECTRICAL

· SeeLeveL Tank Monitor

<ul> <li>Spyder Control System with Energy Mangement and Auto-Generator Start</li> </ul>	<ul> <li>SeeLeveL Monitor Pad Located at Dump Statio</li> </ul>
<ul> <li>Spyder Multiplex Lighting System</li> </ul>	<ul> <li>Heated Water and Holdi</li> </ul>
<ul> <li>Six 6V House Batteries</li> </ul>	Tank Compartments
on Slide-out Tray	<ul> <li>50 Amp Shore Power with</li> </ul>
<ul> <li>Onan<sup>®</sup> 10.0 kw Generator</li> </ul>	Power Cord Reel
<ul> <li>2.8 K Watt Pure Sine Wave Inverter</li> </ul>	<ul> <li>12 V Disconnect Switch</li> </ul>
<ul> <li>Hydronic Heating System</li> </ul>	<ul> <li>Black Holding Tank Flus</li> </ul>

mp Station and Holding nents Power with

- eel
- ct Switch
- Tank Flush System

Gravity Water Fill

• 110 V Exterior Receptacle Extraordinaire<sup>™</sup> AC System with Three

- Roof ACs with Heat Pumps (15 K BTUs) Water Filter
- - AquaView ShowerMiser

Exterior Rinse Hose with Soap

Prep for Winegard ConnecT<sup>™</sup>

In-motion Satellite Dish with

• TRC Hi/Lo Voltage Protection

· Lockable Swing-out Exterior

Luggage Compartment Lights

· Charcoal Carpet Cargo Walls

· Exterior Ground Effects Lighting

Custom Mud Flap

Sewer Hose Storage

Docking Lights

Storage Doors with Gas Shocks

DISH Network® Receiver<sup>4</sup>

Prep for Solar Panel

Digital TV Antenna

Dispenser and Paper Towel Holder

Prep for Winegard<sup>®</sup> TRAV'LER Satellite

ELECTRICAL OPTIONS	35 CP	37 AP	40 AP	40 IP	45 OPP	45 FP
Waste Elimination System	0	0	0	0	0	0
Wi-Fi Ranger (subscription required)	0	0	0	0	0	0
Three Solar Panels	0	0	0	0	0	0
Six Solar Panels	-	0	0	0	0	0
Extended Cycle Batteries <sup>5</sup>	0	0	0	0	0	0
Lithium Battery⁵	0	0	0	0	0	0

<sup>4</sup> High-definition programming is not available on a domed satellite antenna unless you subscribe to DISH Network<sup>®</sup>.

<sup>5</sup> Cannot pair Extended Cycle Batteries and Lithium Battery together.

#### EXTERIOR

• Fiberglass Front and Rear Caps Full-body Paint with Protective Film on Front Cap and Select Areas

Large Tinted One-piece Windshield

Heated Chrome Power Mirrors

· Single-motor Intermittent Wipers

with Remote Adjustments

Outdoor Spyder<sup>®</sup> Control

System Screen

- Undercoating Deadbolt Front Entrance Door
- · Keyless Entry Door System and
- Keyless Component Door Locks
  - Exterior Flat-panel TV
  - · Dual Pane Tinted Windows
  - · Girard Power Door and Patio Awnings
- Pass-through Basement Storage
- · Concealed Air Horn

EXTERIOR OPTIONS	35 CP	37 AP	40 AP	40 IP	45 OPP	45 FP
Second Girard Patio Awning	-	-	0	0	0	0
Basement Freezer/Refrigerator	0	0	0	0	0	0
Roof Ladder	0	0	0	0	0	0
Exterior Lighting Under Slide-out	0	0	0	0	0	0
Power Exterior TV Door	0	0	0	0	0	0
Power Window Awnings	0	0	0	0	0	0
Cargo Door Stainless Steel Rocker Trim	0	0	0	0	0	0
One Storage Compartment Slide-out Tray	0	0	0	0	0	0
One Power Storage Compartment Slide- out Tray	0	0	0	0	0	0
Two Storage Compartment Slide-out Trays	-	-	0	0	0	0
Two Power Storage Compartment Slide- out Trays	-	-	0	0	0	0
Pull-out Outdoor Grill <sup>6</sup>	-	-	0	0	-	_
Outdoor Kitchen 7	-	_	-	_	0	0

<sup>6</sup> Requires one Slide-out Tray.

7 Requires one Power Slide-out Tray.

Because of progressive improvements and specifications, standard and optional equipment are subject to change without notice or obligation. For a complete and up-to-date list of available options and specifications, visit tiffinmotorhomes.com.

#### INTERIOR Washer/Dryer Ready Spyder Multiplex Controls · Sound Bar with Subwoofer LED Lighting Carbon Monoxide and Smoke Detectors Power Solar and Privacy Shades in Living Room Soft Touch Vinyl Ceiling Central Vacuum Cleaner with VacPan INTERIOR OPTIONS 35 CP 37 AP 40 AP 40 IP 45 OPP 45 FP Handcrafted Glazed Canyon Cherry 0 0 0 0 0 0 Cabinetry Glazed Cherry 0 0 0 0 0 0 Glazed Honey Natural Cherry 0 0 0 0 0 0 Shadow 0 0 0 0 0 0 Pure Linen 0 0 0 0 0 0 Pure Linen in Master Bath 0 0 0 0 0 0 Luster Sheen Cabinet Finish 0 0 0 0 0 0 Fabric Suites Art Deco II 0 0 0 0 0 0 Chanel II 0 0 0 0 0 0 Latte III 0 0 0 0 0 0 Tempest III 0 0 0 0 0 0 Ultraleathers Grey Owl 0 0 0 0 0 0 Silkworm 0 0 0 0 0 0 Floor Tiles Vicinity White (Matte Finish) S S S S S S Tuscany Sea Salt (Glossy Finish) 0 0 0 0 0 0 Gold Heat® Dual Zone Heated Tile Floor O 0 0 0 0 0 Tile Floor in Slide-Outs S \_ S Ceiling Contemporary Ceiling S S S S S Treatment Traditional Ceiling 0 0 0 0 0 0 Fascia Contemporary Fascia S S S S S S Treatment Traditional Fascia 0 0 0 0 0 0 Laundry Room Stacked Washer/Dryer 0 0 0 0 0 0 DRIVER'S COMPARTMENT · VIP Smart Wheel with Automatic Headlights Front Overhead Flat-panel TV Integrated Controls Fog Lights · Cupholders on Driver and • Valid LCD Instrument Cluster Display Passenger Side Ultraleather Power Driver and with Integrated Leveling Controls

- CD Player and AM/FM Stereo with Satellite Radio (subscription required) and Navigation System<sup>8</sup>
- · Color Rear-view Monitor System with Side-view Cameras Activated by Turn Signals
- Blind Spot Monitoring · Adjustable Fuel and Brake Pedals

Passenger Seats with Lumbar Support and Integrated Seatbelts • Ultraleather Power Passenger Seat with Footrest · Power Solar and Privacy Windshield and Cockpit Shades · Driver Side Power Window Solid Non-opening Window on Passenger Side

- · Backlit Switches
- · Emergency Start Switch
- Dual Dash Fans
- Fire Extinguisher
- · USB Dash Receptacles USB Passenger Side Receptacles
- · Power Step Well Cover
- · Phone Charging Station on Passenger Side

DRIVER'S COMPARTMENT OPTIONS	35 CP	37 AP	40 AP	40 IP	45 OPP	45 FP
Mobileye®	0	0	0	0	0	0
JBL Sound System	0	0	0	0	0	0
Advanced Monitor System- (2) 10" Monitors, (1) 7" Passenger Monitor, Media Center, & RV GPS <sup>9</sup>	0	0	0	0	0	0
360 View Camera <sup>10</sup>	0	0	0	0	0	0

<sup>8</sup> Navigation System comes with free map updates, traffic, and weather subscription for first 3 years.

<sup>9</sup> Requires JBL Sound System Option.

<sup>10</sup> Requires Advanced Monitor System Option.

#### KITCHEN

<ul> <li>Polished Solid Surface Countertops with Sink Covers</li> <li>Stainless Steel Double Bowl Sink</li> <li>2 1/2" Deep Lighted Toe Kick</li> </ul>	with Built • Stainless • Galley So	oap Dispenser	ntial Refrigerator	<ul> <li>Stainless Steel Convection Microwave with Exterior Venting</li> <li>Solid Surface Cooktop Cover</li> <li>Galley Window</li> </ul>			
<ul> <li>LED Lighting Above Countertop</li> </ul>	<ul> <li>2-burner</li> </ul>	Induction Co	oktop				
KITCHEN OPTIONS	35 CP	37 AP	40 AP	40 IP	45 OPP	45 FP	
Drawer-type Dishwasher	0	0	0	0	0	0	
Instant Hot Water Faucet	0	0	0	0	0	0	
Wolf Cooktop Upgrade	0	0	0	0	0	0	
Wood Refrigerator Panel	0	0	0	0	0	0	
Expand-an-island	-	S	S	S	S	S	

LIVING AREA/DINETTE	35 CP	37 AP	40 AP	40 IP	45 OPP	45 FP
Dinette with Computer Workstation on Passenger Side	-	S	S	S	S	S
Dinette with Computer Workstation on Passenger Side with Lift TV	S	-	-	-	-	-
Ultraleather U-shaped Dinette on Passenger Side	-	0	0	0	0	0
Dining Bar with Lift TV on Passenger Side	0	-	-	-	-	-
Dining Bar on Passenger Side	-	-	-	-	-	0
One Ultraleather Recliner and Lift TV on Passenger Side and Fireplace	-	-	-	0	0	-
Ultraleather DE Sofa with Lift TV on Passenger Side	-	-	-	S	S	-
Ultraleather Air Coil Sofa with Lift TV on Passenger Side	-	-	-	0	0	-
Ultraleather DE Sofa with Lift TV on Driver Side	-	_	_	-	_	0
Ultraleather Air Coil Sofa with Lift TV on Driver Side	-	-	-	-	-	S
Ultraleather Recliner and Hide-a-bed Sofa on Driver Side	-	S	S	-	-	-
Ultraleather Recliner and Theater Seating on Driver Side	-	0	0	-	_	-
Ultraleather Air Coil Sofa on Driver Side <sup>11</sup>	S	-	-	S	S	-
Ultraleather Air Coil Sofa on Passenger Side $^{\mbox{\tiny 1}}$	-	-	-	-	-	0
Ultraleather DE Sofa on Passenger Side <sup>11</sup>	-	-	-	-	_	S
Ultraleather Super Sofa on Driver Side	-	0	0	-	_	-
Theater Seating on Driver Side	0	-	-	0	0	-
Theater Seating on Passenger Side	-	-	-	-	-	0
Two Ultraleather Recliners on Driver Side	-	-	-	0	0	-
Two Ultraleather Recliners on Passenger Side	-	-	-	-	-	0
Fireplace <sup>12</sup>	S	S	S	_	_	_
No Dinette Overhead Cabinets	S	_	_	_	_	_
Dinette Overhead Cabinets	-	S	S	S	S	S

<sup>11</sup> Cannot option Air Coil Sofa on Driver Side and Passenger Side.

<sup>12</sup> Cannot option Fireplace on Driver Side and Passenger Side.

Note: Certain variations of furniture combinations will affect sleeping capacity. Certain variations will restrict walkway space.

#### BEDROOM

<ul> <li>Bed Comforter with Throw Pillows</li> <li>Ceiling Fan</li> <li>BluRay<sup>®</sup> System and Satellite Receiver</li> <li>Solid Surface Nightstand Tops</li> </ul>	<ul> <li>Solar an</li> <li>Laundry</li> <li>Wall Safe</li> <li>USB Rec</li> </ul>	e	les	<ul> <li>Bedroom Overhead Cabinet without Window</li> <li>Bedroom TV (No Lift TV and No Fireplace)</li> </ul>			
BEDROOM OPTIONS	35 CP	37 AP	40 AP	40 IP	45 OPP	45 FP	
Memory Foam King Mattress (72" x 80")	-	S	S	S	S	S	
Power Smart King Bed	S	0	0	0	0	0	
No Bedroom Overhead Cabinet with Window	0	0	0	0	0	0	
Bedroom Lift TV with Fireplace	-	0	0	0	0	0	
Egress Rear Exit (Requires Bedroom Overhead Cabinet)	0	0	0	0	0	0	

#### BATHROOM

 Solid Surface Shower with Glass Door Roof Vent Fan

- · Solid Surface Vanity Top
- · Solid Surface Sink Bowls

· Adjustable Shelves in Vanities

· Electric Flush Toilet

- · Medicine Cabinet with Vanity Lights
- · Skylight and LED Light in Shower





©2020 Tiffin Motorhomes, Inc. Allegro®, Allegro Breeze®, Allegro RED®, Phaeton®, Allegro Bus®, Zephyr®, Wayfarer®, Roughing It Smoothly®, Open Road®, PowerGlide®, and Pusher® are registered trademarks of Tiffin Motorhomes, Inc. All rights reserved For all information concerning the limited warranty provided by Tiffin, please refer to the full written limited warranty set forth on the Tiffin website or held by our authorized dealerships. Please note, some interior furnishings not included.