BAY STAR SPORT BAY STAR



Be Up for an Adventure

Any location is an exciting destination in your Bay Star Sport. One of our most popular gas coaches got an important new upgrade for 2021. Every 2021 Bay Star Sport is built exclusively on a next-generation Ford® F-Series Class A Motorhome Chassis. This new platform is powered by a 7.3-liter V8 engine, offering up 350 horsepower and 468 lb./ft. of torque—20% smaller and 30 pounds lighter than last year's model. The Bay Star Sport is ready to go where the wind takes you.





Live the Nomad Lifestyle 2021 Bay Star Sport

Eight floor plans and a myriad of innovative features and options make the Bay Star Sport perfect for road trips that fit your lifestyle. New, heavier duty sway bars keep the drive smooth The new engine is also partnered with the Ford TorqShift® automatic overdrive transmission to make towing your get-around vehicle a breeze.

Excitement in Style

The 2021 Bay Star Sport offers the amenities of home while you're out on the road. After a day out adventuring, catch up on your favorite shows with a standard Samsung® LED TV and Sony® DVD player. Post your latest videos and updates with one of three available Wi-Fi packages. Or just sit back and enjoy the tasteful décor of the living space.





A New Destination

Your next exciting trip always begins with the cockpit. The new chassis also features an updated driver's station. A new steering column leads to a redesigned steering wheel, with integrated cruise control and dash menu interface switches. The instrument cluster has been modernized and rotary headlight switches are now included. LED lights keep the living space bright, while you enjoy the comfort of a deluxe sofa. You'll also find plenty of storage space in the standard dinette with pull-out drawers—or choose other configurations including a Euro booth.





Eat on the Go

The galley of the Bay Star Sport is spacious and well-appointed. Roomy cabinets and a large optional pantry—with hardwood doors and concealed hinges—are perfect for storing necessities and small kitchen appliances, plus there's even more space in drawers and base cabinets. A cooktop, microwave, and Norcold® fridge all come standard to make cooking something delicious easy, and a polished countertop surrounds a stainless steel double-bowl sink.







Sleep Inspired

Rest and relax in the Bay Star Sport master suite, with a queen-size mattress, designer headboard, and quilted bedspread—all upgraded to a king in floor plan 3226. Drift off to your favorite movies with a mounted Samsung® LED TV. The wardrobe, large dresser drawers, and nightstands mean there's plenty of space to bring along all of your gear—so no adventure is off-limits.



A Calm Interior

The master bathroom of the 2021 Bay Star Sport is there to help you clean up after a long day of adventuring—or just to be a space where you can relax. Several spacious shower options are available depending on the floor plan you choose, with sliding glass doors and handshower. And regardless of the floor plan, every shower features a skylight to let plenty of natural light in.

Clean Living

Featuring polished countertops surrounding an undermount sink, Bay Star Sport bathrooms also offer storage space in overhead cabinets and linen closet on some floor plans. If you're traveling with others, sleeping space is no problem when you outfit select floor plans with a drop-down bunk bed.





Ready to Go Anywhere

The Bay Star Sport is meant to take you places in comfort. With plentiful lit basement storage, you can bring all of your favorite adventure gear with you. Hydraulic leveling jacks, frameless windows, and a 4.0 kW Cummins Onan® generator—with optional upgrade to a 5.5 kW version—are additional features to make traveling easier. For more comfort inside, you can upgrade to two air conditioners. Outside, a standard Carefree Travel'r® power side awning keeps you in the shade.

Exterior and Interior Décor



BELLINI EXTERIOR

Awning Color: Black/Gray



BELLINI INTERIOR

a. Furniture/Fabric b. Carpet c. Counter Top



BOMBAY EXTERIOR

Awning Color: Black/Gray



FOSTER EXTERIOR

Awning Color: Sierra Brown



BOMBAY INTERIOR

a. Furniture/Fabric b. Carpet c. Counter Top



FOSTER INTERIOR

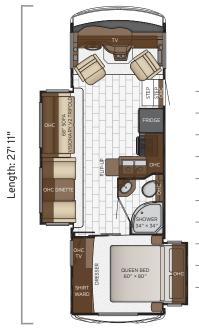
a. Furniture/Fabric b. Carpet c. Counter Top







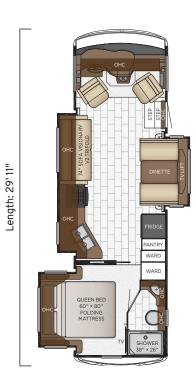
Bay Star Sport



Length	27'11"
Width	101.5"
App. Overall Heigh	nt 12'04"
Interior Width	95.5"
Interior Height	80"
Grey Tank	60 gal.
Sewage Tank	40 gal.
Water Tank	75 gal.
Propane Tank	25 gal.
Furnace	30,000 btu



Length	28'11"
Width	101.5"
App. Overall Heigh	nt 12'04"
Interior Width	95.5"
Interior Height	80"
Grey Tank	60 gal.
Sewage Tank	40 gal.
Water Tank	75 gal.
Propane Tank	25 gal.
Furnace	30,000 btu

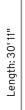


Floor Plans

Length	29'11"
Width	101.5"
App. Overall Heigh	nt 12'04"
Interior Width	95.5"
Interior Height	80"
Grey Tank	60 gal.
Sewage Tank	40 gal.
Water Tank	75 gal.
Propane Tank	25 gal.
Furnace	30,000 btu



Length	30'11"
Width	101.5"
App. Overall Heigh	nt 12'04"
Interior Width	95.5"
Interior Height	80"
Grey Tank	60 gal.
Sewage Tank	40 gal.
Water Tank	75 gal.
Propane Tank	25 gal.
Furnace	30,000 btu





Length	30'11"
Width	101.5"
App. Overall Heigh	nt 12'04"
Interior Width	95.5"
Interior Height	80"
Grey Tank	60 gal.
Sewage Tank	40 gal.
Water Tank	75 gal.
Propane Tank	25 gal.
Furnace	30,000 btu

Floor Plans



Length	31'11"
Width	101.5"
App. Overall Heigh	nt 12'04"
Interior Width	95.5"
Interior Height	80"
Grey Tank	60 gal.
Sewage Tank	40 gal.
Water Tank	75 gal.
Propane Tank	25 gal.
Furnace	30,000 btu



Length	32'11"
Width	101.5"
App. Overall Heigh	nt 12'04"
Interior Width	95.5"
Interior Height	80"
Grey Tank	60 gal.
Sewage Tank	40 gal.
Water Tank	75 gal.
Propane Tank	25 gal.
Furnace	30,000 btu





Length	33'11"
Width	101.5"
App. Overall Heigh	nt 12'04"
Interior Width	95.5"
Interior Height	80"
Grey Tank	60 gal.
Sewage Tank	40 gal.
Water Tank	75 gal.
Propane Tank	25 gal.
Furnace	30,000 btu





MECHANICAL & ELECTRICAL



EXTERIOR FEATURES

Exterior Full-Paint Masterpiece™ Graphics with Clearcoat Finish

Diamond Shield Protection on Front Cap

Lighted Exterior Storage Compartments

Automatic Step for Entrance Door

Convex Exterior Mirrors with Defrost and Remote Control

Rear Hitch for Towing Car

Assist Handle at Entrance Door

Undercoating

Mud Flaps

Smart Level Hydraulic Leveling Jacks with Bluetooth Compatible Touch Pad

OPTIONS

Rear Ladder

Flagpole Bracket

CONSTRUCTION FEATURES

BriteTEK™ Roof with Walkable Deck

Gelcoated Fiberglass Exterior Sidewalls, Front and Rear Caps

Aluminum-Frame Sidewalls and Roof Construction, on 16" Center

5/8" Foam Insulation Laminated in Sidewalls and Ceiling

Automatic Mechanical Lock Arms on Slideout Rooms-Scissor Style

OPTIONS

Egress Door with Ladder System*

WINDOWS, AWNINGS & VENTS

One-piece Tinted Windshield

Frameless Single-Pane Tinted Safety Glass Windows

Power Vent in Kitchen and Bathroom

Skylight Above Shower

Carefree Travel'r® Side Awning

Rear Window in Bedroom*

OPTIONS

Slideout Covers, One Full, One Short

Slideout Covers, Two Short

Slideout Covers, Three Short

Frameless Double-Pane Tinted Safety Glass Windows

Bunk Windows

CHASSIS FEATURES

Ford® F-53 Chassis with 7.3Ltr V-8 Engine, 20,500 lb. on 27'-32' Floor Plans

Ford® F-53 Chassis with 7.3Ltr V-8 Engine, 22,000 lb. on 3315 Floor Plan

Cruise Control

Tilt Steering Wheel

Stainless Steel Wheel Simulators

Anti-lock Braking System

AIR CONDITIONING & HEATING

13.5M Brisk® Central Air Conditioner

Dash Heater and Air Conditioner

Propane Gas Furnace with Ducted Heat

Driver and Passenger Overhead Dash Fans

OPTIONS

15.0M Penguin™ Heat Pump Air Conditioner

Two 13.5 Penguin™ Heat Pump A/C, 5.5 Onan® Generator, 50 Amp Electrical Service with Energy Management System

ELECTRICAL FEATURES

4.0 kW Cummins Onan® Generator with Remote Switch and Automatic Changeover

30 Amp Electrical Service with Flexible Cord and Automatic Transfer Switch

Two 12 Volt House Batteries

Manual Battery Disconnect Switch for House Battery

12 Volt Auxiliary Receptacle on Dashboard

45 Amp Converter

Daytime Running Lights

Emergency Engine Start Switch

LED Interior Lighting

LED Strip Lighting Under Awning Mounted on Body of Coach

Manually Operated Hold-To-Run Slideout Switch

Cable TV Connection

USB Outlet at Dash for Driver Use

Drain Lift Pump with 1200 Inverter*

OPTIONS

1200 Watt Inverter Run to TVs*

1200 Watt Pure Sine Inverter for Bedbase, Nightstand and Overhead Cabinet Recepts



INTERIOR



ENTERTAINMENT



PLUMBING & BATH FEATURES

Demand Water System

Sewage Holding-Tank Rinse

Water Heater Bypass System

Dometic® 310 China Bowl Stool

ABS Shower Surround with Shower Door

Systems Monitor Panel

INTERIOR FEATURES

Vinyl Ceiling Panels

Pleated Window Shades

Decorative Wall Art

Mini Blinds in Kitchen and Bathroom Windows

Vinyl Floor in Kitchen, Living Area and Bathroom

Carpeting in Bedroom and on Slideout Floors

Interior Assist Handle at Main Entrance Door

Quilted Bedspread and Accent Pillow

Inlaid Six-panel Design Interior Passenger Doors

Auto Motion Power Shade at Windshield and Manual Shades at Driver and Passenger Side Windows

Dash Panel Color Coordinated ABS

Integrated Window Blind System on Entry Door

CABINETS & FURNITURE

Calypso Glazed Maple Mitered Designer Cabinet Doors-Matte Finish

Concealed Hinges on Cabinet Doors

Drawers Underneath Booth Dinette Seats

Drawers with Full Extension Ball Bearing Guides

Polished Solid Surface Countertop in Kitchen with Stainless Steel Sink

Solid Surface Countertops in Bathroom and Bedroom

Deluxe Leather Sofa and Front Seats

Passenger Seat Work Station

Lifts on Bed Top

Smooth-Top Mattress

Mesh Cell Phone Holder at Each Bunk Bed*

Soft-close Cabinet Drawers

Six-way Power Driver Seat

OPTIONS

Harbour Glazed Maple Mitered Designer Cabinets-Matte Finish

Arctic Glazed Maple Mitered Designer Cabinets-Matte Finish

Drop-Down Bunk Bed Over Driver/Passenger Seats with Electric Release Latches and Bunk Ladder

Plush Pillow Top Mattress*

Folding Cockpit Table

84" Fold-N-Tumble

Buffet Dinette

Combo Buffet Dinette, Two Fixed/Two Folding Chairs

King Bed*

Bunk Beds to Replace Wardrobe/Storage

APPLIANCES

Three-Burner Range with Oven

Range Hood with Light and Fan

Microwave

Norcold® 8 Cf. Refrigerator

Raised Panel Refrigerator Door Insert

6 gal. Gas/Electric Water Heater with Electric Ignition

OPTIONS

Norcold® 10 Cf. Refrigerator with Icemaker

Norcold® 12 Cf. 4-Door Refrigerator with Icemaker

Icemaker Added to Standard Norcold® Refrigerator

AUDIO, VIDEO & ACCESSORIES

LED TV in Living Area (TV Sizes Vary per Floor Plan)

32" LED TV in Bedroom

Dash Radio/CD Player with Harman/JBL 180 Watt Sound System

DVD Player with Coax Switcher

Rearview Color Monitor System with Audio

Side-View Cameras Displayed onto Rearview Monitor Screen

Winegard Digital Crank-Up TV Antenna

TV Jack and 110 Volt Recept in Door Side Exterior Storage Compartment

Satellite Dish Prep on Roof

10 Bc Fire Extinguisher, Smoke Detector, Propane and Carbon Monoxide Detector

OPTIONS

WiFiRanger Sky4 Pack Router

WiFiRanger SkyPro LTE Cellular Router

Winegard Cellular In Motion WiFi


Sirius® Radio Capability with Antenna (Does Not Include Monthly Subscription)

Xite Dash Radio, 6" Monitor with Rand McNally Navigation

*Check with dealership on floor plan availability.

The content in our literature depicts and describes products that are subject to change. For the most recent images and information, please visit NewmarCorp.com.

Features and Options





EXTERIOR FEATURES

Exterior Full-Paint Masterpiece™ Graphics with Clearcoat Finish

Diamond Shield Protection on Front Cap

Lighted Exterior Storage Compartments

Automatic Step for Entrance Door

Convex Exterior Mirrors with Defrost and Remote Control

Rear Hitch for Towing Car

Assist Handle at Entrance Door

Undercoating

Mud Flaps

Smart Level Hydraulic Leveling Jacks with Bluetooth Compatible Touch Pad

OPTIONS

Rear Ladder

Flagpole Bracket

CONSTRUCTION FEATURES

BriteTEK™ Roof with Walkable Deck

Gelcoated Fiberglass Exterior Sidewalls, Front and Rear Caps

Aluminum-Frame Sidewalls and Roof Construction, on 16" Center

5/8" Foam Insulation Laminated in Sidewalls and Ceiling

Polar Pak R19 Batten Insulation in Roof

Automatic Mechanical Lock Arms on Slideout Rooms-Scissor Style

OPTIONS

Exterior Kitchen on Door Side Rear of Unit*

Egress Door with Ladder System*

Power Entrance Step Well Cover on 3811

Power Opening Entrance Door for Wheelchair Lift on 3811



WINDOWS, AWNINGS & VENTS

One-piece Tinted Windshield

Frameless Double Pane Tinted Safety Glass Windows

Fan-Tastic® Vent with Rain Sensor in Kitchen and Bathroom

Skylight Above Shower

Carefree Travel'r® Power Side Awning with Alumaguard® and Strip Lighting

Slideout Covers

Rear Window*

OPTIONS

Bunk Windows*

Screen Door Over Wheelchair Lift Area on 3811

CHASSIS FEATURES

Ford® F-53 Chassis with 7.3Ltr V-8 Engine, 22,000 lb. on 30'-33' Floor Plans

Ford® F-53 Chassis with 7.3Ltr V-8 Engine, 24,000 lb. on 34' Floor Plans

Ford® F-53 Chassis with 7.3Ltr V-8 Engine, 26,000 lb. on 36'-38' Floor Plans

Cruise Control

Tilt Steering Wheel

Aluminum Wheels

Anti-lock Braking System

Electronic Stability Control

AIR CONDITIONING & HEATING

Two 13.5 Penguin™ Heat Pump A/C, 5.5 Onan® Generator, 50 Amp Electrical Service with Energy Management System

Dash Heater and Air Conditioner

Defrost Fans Built into Front Overhead

Propane Gas Furnace with Ducted Heat

OPTIONS

Auxiliary Heater in Bedroom

ELECTRICAL FEATURES

5.5 kW Cummins Onan® Generator with Remote Switch and Automatic Changeover

Two 12 Volt House Batteries

Battery Disconnect Switch for House Battery

12 Volt Auxiliary Receptacle on Dashboard

45 Amp Converter

Daytime Running Lights

Emergency Engine Start Switch

LED Ceiling Lights

LED Awning Strip Lighting

Manually Operated Hold-To-Run Slideout Switch

Cable TV Connection

10 Watt Solar Panel to Charge Chassis Battery

Drain Lift Pump with 1200 Inverter*

Lights in Wardrobes

USB Chargers at Driver/Passenger Seat Area

OPTIONS

1200 Watt Inverter Run to TVs*

1200 Watt Pure Sine Inverter for Bedbase, Nightstand and Overhead Cabinet Recepts

Solar Prep with Six Gauge Wire from Roof to First Storage Compartment

Power Rewind Reel with 33' Cord*

PLUMBING & BATH FEATURES

Demand Water System

Sewage Holding Tank Rinse

Water Heater Bypass System

Dometic® 310 China Bowl Stool

ABS Shower Surround with Shower Door

Systems Monitor Panel

Exterior Shower

OPTIONS

Water Filter for Entire Unit

INTERIOR FEATURES

Padded Vinyl Ceiling Panels

Decorative Wall Art

Mini Blinds in Kitchen and Bathroom Windows

Vinyl Floor in Kitchen, Living Area and Bathroom

Carpeting in Bedroom and on Slideout Floors

Interior Assist Handle at Main Entrance Door

Quilted Bedspread and Accent Pillow

Inlaid Six-panel Design Interior Passenger Doors

Auto Motion Manual Double Roller Shades on Windows Behind Driver/Passenger Area

Auto Motion Power Shade at Windshield and Manual Shades at Driver and Passenger Side Windows

Integrated Window Blind System on Entry Door

Dash Panel Color Coordinated ABS

Shoe Storage Located in Entrance Door Step Compartment

OPTIONS

Vinyl Tile Floor in Place of Vinyl Floor



ENTERTAINMENT



CABINETS & FURNITURE

Calypso Glazed Maple Mitered Designer Cabinet Doors-Matte Finish

Concealed Hinges on Cabinet Doors

Drawers with Full-Extension Ball Bearing Guides

Drawers Underneath Booth Dinette

Soft-close Cabinet Drawers

Polished Solid Surface Countertop in Kitchen with Stainless Steel Sink

Solid Surface Countertops in Bathroom and Bedroom

Ultralux® Leather Sofa and Front Seats

Villa Comfort Fit Convertible Booth Dinette

Euro Booth Dinette with One Table Leaf

Lifts on Bed Top

Plush Pillow Top Mattress*

Passenger Seat Work Station

Six-way Power for Driver Seat

Molded Silverware Divider Tray

Pull-Out Pantry Shelves*

Mesh Cell Phone Holder at Each Bunk*

OPTIONS

Harbour Glazed Maple Mitered Designer Cabinets-Matte Finish

Arctic Glazed Maple Mitered Designer Cabinets-Matte Finish

Combination Desk with Buffet Dinette Table, 2 Fixed and 2 Folding Chairs

Combination Desk/Dinette with Freestanding Hidden Leaf Table, 2 Fixed and 2 Folding Chairs

Buffet Dinette with Freestanding Table

Buffet Dinette

Freestanding Hidden Leaf Dinette Table, 2 Fixed and 2 Folding Chairs

Drop-Down Bunk Bed Over Driver/Passenger Seats with Electric Release Latches and Bunk Ladder

Drop-Down Bunk Bed Over Driver/Passenger Seats with Electric Release Latches, 32" TV in Front Overhead and Bunk Ladder

Folding Cockpit Table

Two Recliners Off Door Side, 74" Comfort Lounge

Lowered (Fixed) Bed Base with Freestyle Glideaway Adj. Bed Mechanism, Air Mattress and Window. Off Door Side Fold-N-Tumble Sofa

Power Adj, Height Bed Base with Freestyle Glideaway Bed Mechanism, Air Mattress and Window on 3811

APPLIANCES & ACCESSORIES

Recessed Three-Burner Range with Oven and Solid Surface Cover

Convection Microwave Below Cooktop on 3811

30" Over the Range Stainless Steel Microwave

Norcold® 10 Cf. Refrigerator

Raised Panel Refrigerator Door Insert

6 gal. Gas/Electric Water Heater with Electronic Ignition

OPTIONS

Norcold® 12 Cf. 4-Door Refrigerator with Icemaker

Whirlpool $^{\circ}$ 11 Cf. Refrigerator with Dedicated 1200W Pure Sine Inverter, 2 Extra Batteries and Icemaker

Whirlpool® 11 Cf. Refrigerator with Dedicated 1200W Pure Sine Inverter and 2 Extra Batteries

Icemaker Added to Standard Norcold® Refrigerator

Icemaker Added to Standard Norcold® Refrigerator with Heated Water Line

30" Convection Stainless Steel Microwave with Recessed 3 Burner Cooktop

Fireplace in Living Area

110 Volt Heat Pads for Holding Tanks

Prep For Two-Piece Stacked Washer/Dryer

Splendide® Two-Piece Stacked Washer/Dryer

Truma Comfort Plus Continuous Hot Water Heater

30" Convection Stainless Steel Microwave in Kitchen Overhead, Drawer Below Cooktop on 3811

AUDIO, VIDEO & ACCESSORIES

Samsung® LED TV in Living and Bedroom Areas (TV Sizes Vary Per Floor Plan)

Dash Radio/CD Player with Harman/JBL 180 Watt Sound System

Two Sony® Blu-ray Disc Players

Rearview Color Monitor System with Audio

Winegard Digital Crank-Up TV Antenna

Satellite Dish Prep on Roof

High Definition Component Wiring

TV Jack and 110 Volt Recept in Door Side Exterior Storage Compartment

Bluetooth Microphone for Sony® Dash Radio

10 Bc Fire Extinguisher, Smoke Detector, Propane and Carbon Monoxide Detector

Side-View Cameras Displayed onto Rearview Monitor Screen

OPTIONS

Samsung® 32" LED TV in Front Overhead*

Exterior Entertainment Center in Sidewall Samsung® 32" LED TV

Exterior Entertainment Center in Storage Compartment with

Samsung® 32" LED TV and AM/FM Radio

Sirius Radio Capability with Antenna (Does Not Include Monthly Subscription)

Bose® Solo 5 Soundbar Sound System

WiFiRanger Sky4 Pack Router

WiFiRanger SkyPro LTE Cellular Router

Xite Dash Radio, 6" Monitor with Rand McNally Navigation

Winegard Automatic Open Face Satellite Dish

Winegard Automatic Dome Satellite Dish

Winegard in Motion Dome Satellite Dish

Winegard Automatic Open Face SWM Satellite

Winegard Cellular In Motion WiFi

Samsung® 43" TV on Televator with Fireplace in Place of Front Overhead TV on 3811

The content in our literature depicts and describes products that are subject to change. For the most recent images and information, please visit NewmarCorp.com.

^{*}Check with dealership on floor plan availability.

The Newmar Customer Experience

The Newmar difference goes beyond our industry-leading motor coaches to provide you with an unrivaled ownership experience.



QUALITY FROM THE START

Every Newmar is crafted one at a time by folks who have spent an average of eight years building them. And each coach we assemble must undergo more than 1,000 tests and checks before ever leaving our factory.



CAREFULLY SELECTED DEALERS

We view our dealership network in terms of quality, not quantity. Each of our dealers acts as a partner in our shared mission to exceed your highest of expectations, for an ownership experience that's second to none from day one.



EVERYTHING IN ONE PLACE

As a Newmar owner, you'll find resources specific to your coach through Newgle, an easy-to-use knowledge base that houses everything from user guides to technical support documents.



FRIENDS FOR LIFE

Meet fellow owners through the Newmar Kountry Klub, a top social club for RV travelers that hosts rallies and other special events throughout the U.S. and Canada.



SEAMLESS SERVICE

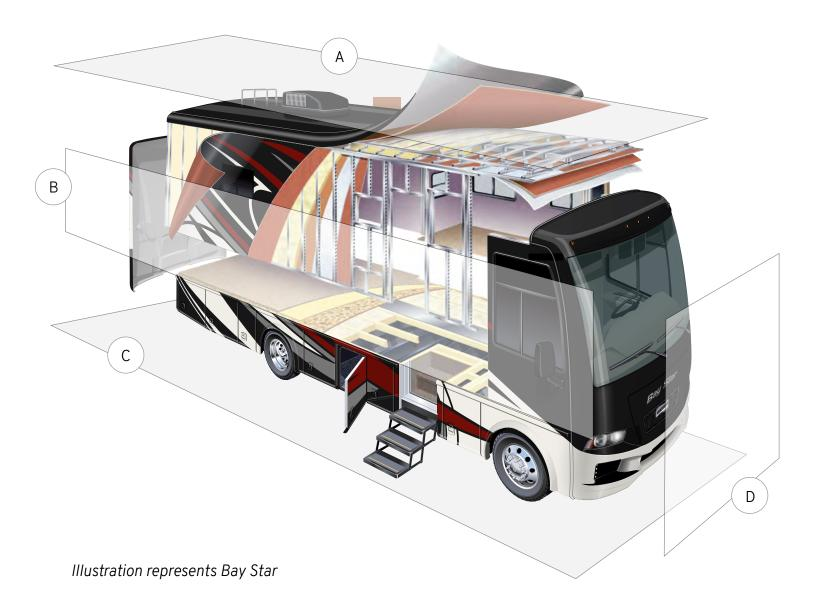
When you join the Newmar family, we pair you with a dedicated service specialist with expert knowledge of your exact coach. Available 24/7, our service specialists guarantee dealer warranty authorizations within four business hours and ship all in-stock parts the same day, free of charge.



ROCK-SOLID PROTECTION

All models include a one-year/unlimited mileage limited warranty and a five-year, non-transferable structural warranty that covers your coach's superstructure in the event it fails to perform.

Ask your Newmar dealer for more details.



A. ROOF

BriteTEK Roof

Batten Insulation

A/C Ducting

16" on Center Aluminum Rafter Framing

Kraft Paper Vapor Barrier

5/8" Bead Foam

3/16" Panel

Padded Vinyl Overlay

B. SIDEWALL

Interior Wall Panel

5/8" Bead Foam

Kraft Paper Vapor Barrier

Batten Insulation

Composite One-Piece

Gelcoat Exterior Wall

Aluminum Framing

C. FLOOR

Carpet/Tile

Carpet Padding

5/8" Floor Decking

Batten Insulation

16"on Center Wood Framing

Polyethylene Moisture Barrier

D. EXTERIOR

(2) 15M Penguin™ Central Air Conditioners with Heat Pump

One-Piece Bonded Windshield

Frameless, Double-Pane, Tinted Safety Glass Windows

Side-Hinged Baggage Doors

Our Partners

Newmar Quality Begins with the Company We Keep

You deserve class-leading performance from names you can trust. That's why we only work with suppliers dedicated to providing our customers with unrivaled quality, comfort, and support.



FREIGHTLINER CUSTOM CHASSIS

Freightliner Custom Chassis Corp. (FCCC) is renowned for delivering the industry's best ownership experience through exceptional 24/7 factory-direct support, exceptional ride and handling, and developing high-performance innovations such as DRIVETECH. It's the only RV driving system that prioritizes safety and automotive luxury by putting every command at your fingertips.



SPARTAN RV CHASSIS

Designs, engineers, and assembles by hand each Spartan chassis for the best ride and handling in the industry. Spartan's leading safety ratings and ongoing investment in R&D give Spartan chassis owners superior performance and higher coach resale values. Spartan is American owned and has earned the trust of discerning RV owners based on its premium products and award-winning customer service.



We create chemistry

BASF

A world full of colors! The Coatings Division of BASF develops, produces and markets a high-quality range of innovative and sustainable automotive OEM coatings and automotive refinishes.



INDUSTRIAL FINISHES

Industrial Finishes has supported RV manufacturers for over four decades. The Industrial Finishes paint process delivers uncompromising quality, providing your coach with a true "Masterpiece" finish.



RIVERPARK

RiverPark proudly represents the leading brands in consumer electronics—brands you know and trust to provide exceptional quality and innovative technology. Newmar features Samsung's incredible 4K TVs with Bose soundbars, Xite Infotainment systems featuring Rand McNally Navigation and JBL and Infinity premium audio. Step into a 2021 Newmar and experience dazzling audio and video performance throughout!



Our People Take It Personally

Since Newmar was founded in 1968, our goal has been to build a better RV.

We have always believed that traveling shouldn't mean leaving behind the comforts you enjoy, so our coaches are crafted to be residential-quality homes—complete with handmade cabinetry and designer décors.

Every Newmar is built by hand, one at a time, by men and women who have dedicated years to creating superior-quality coaches that surpass their mass-produced competition.

We don't want to simply ask you to trust us when we talk about the Newmar difference. We want to prove it, every single time you hit the road. Because we take pride in the responsibility of designing, engineering, and constructing your motorhome.

And we know you'll be proud driving one on the way to your next destination.

When You Know the Difference.

